6.5.3 Quality assurance initiatives of the institution 2020-21

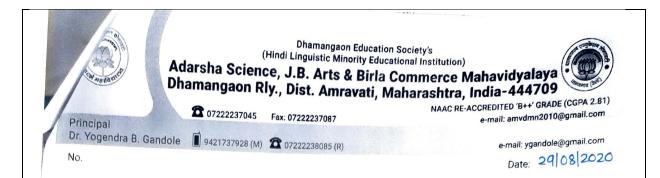
Regular Meeting of the IQAC

Student Feedback

Student Satisfaction Survey

NIRF





Meeting 1

Minutes of Meeting

AGENDA 1-

Dr A.G. Naranje, IQAC Coordinator reported that the meeting of IQAC was scheduled on March 2020 but the same had to be postponed due to the unprecedented situation of COVID-19 pandemic. He expressed regret for the delay in scheduling the meeting.

Dr. A. G. Naranje suggested that during the Pandemic period, the College should utilise the LMS platform of Google Classroom for effective teaching -learning process. Dr. A. B. Band suggested that the faculty members should be provided training on Use of Google Classroom for Effective Online Teaching-Learning. The IQAC coordinator offered to conduct a 5- day Online Training Programme to equip the faculty members for taking online classes on Google Classroom. This resolution was unanimously accepted by all faculty members.

Prof. R.R. Dahake suggested that guidelines should be framed for smooth conduction of online classes and webinars so as to prevent any unwanted/unwarranted event/disruption during the conducting of online classes.

AGENDA 2

It was suggested that during this pandemic situation all kinds of academic and non-academic data from the departments should be collected through online mode. All the faculty members were instructed to regularly check their email accounts.

AGENDA 3

It was suggested that induction programme for the newly admitted students should be conducted in online mode during October 2020-21 owing to pandemic situation

AGENDA 4

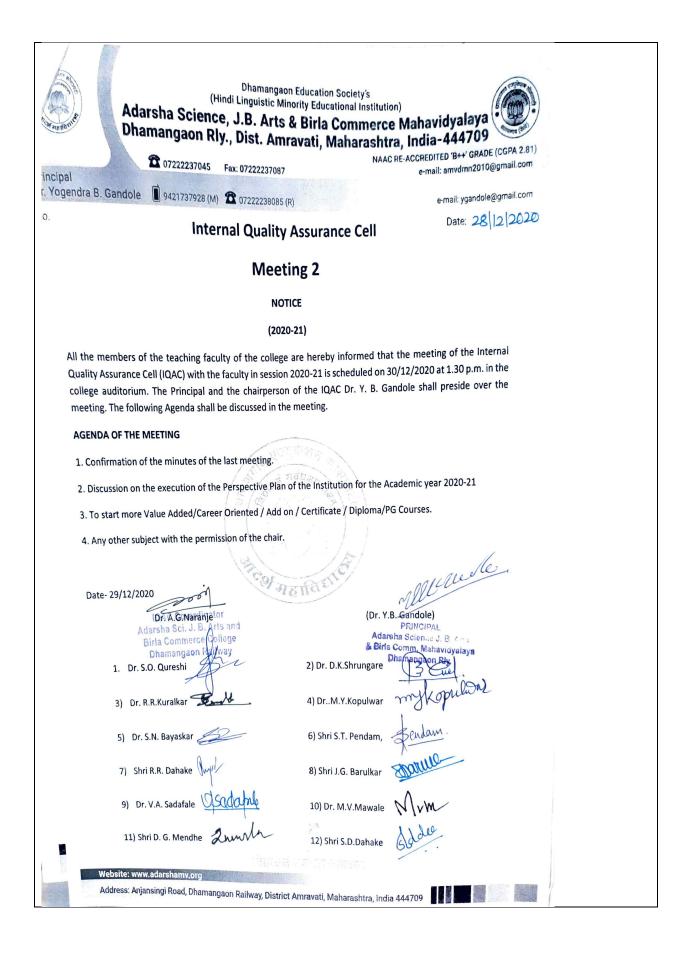
Dr. S.O. Qureshi suggested that code of conduct for different stakeholders should be more comprehensive. Accordingly, it was decided that Prof. Barulkar and Dr. Pathan should prepare a comprehensive code of conduct

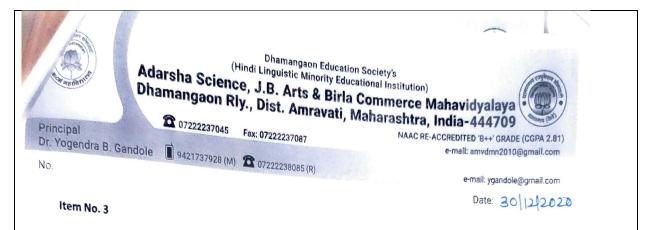
Maule

PRINCIPAL Adarsha Science J. B. Arts & Birla Comm. Mahavidyalaya Dhamangaon Rly.

Website: www.adarshamv.org

Address: Anjansingi Road, Dhamangaon Railway, District Amravati, Maha





To start more Value Added/Career Oriented/Add on/ Certificate/Diploma/PG Courses.

Resolution No 3:

Dr. S.O. Qureshee stressed the necessity of introduction of more Add on/Certificate Courses to enrich the regular programmes to which the students are admitted. These courses can be chosen by the students according to their interest and inclinations. The IQAC short-listed some of the departments to conduct such courses of more than thirty contact-hours and acknowledged that these courses would definitely pave the way for the students to acquire new skills and gain practical knowledge. Departments like Commerce, Chemistry, Botany and Zoology etc. were asked to identify and explore the gaps in order to enrich the regular degree programmes by introducing thirty hours courses viz. Add on/Certificate. Departments of Zoology and Computer science expressed interest in starting Post Graduate Programmes in respective subjects. Principal Dr. Y. B. Gandole instructed them to apply for inclusion of these courses in the University Prospective Plan.

Item No.4

Any other item with the permission of the Chair.

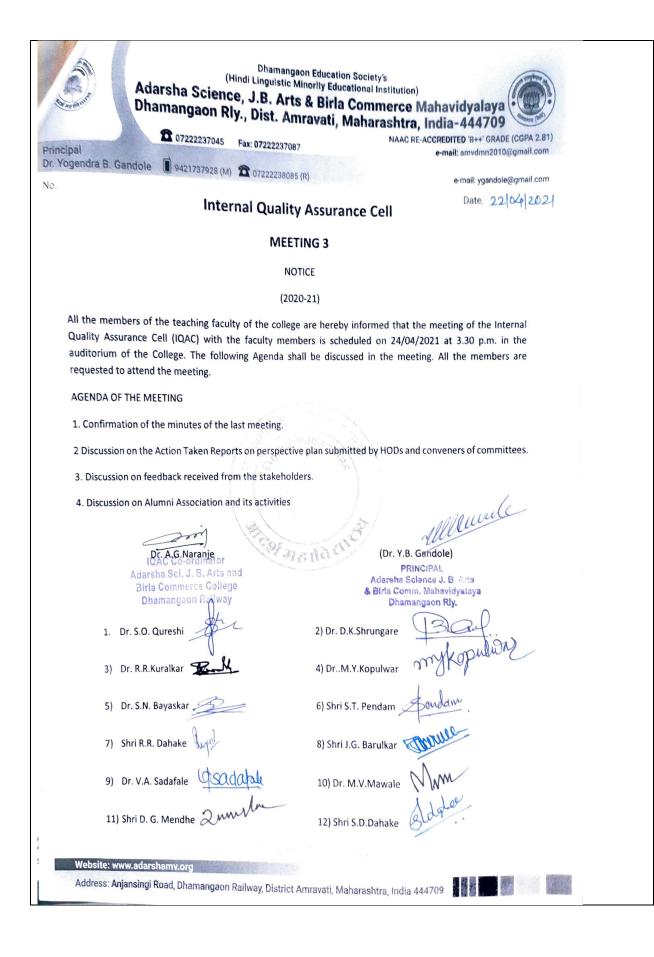
Resolution: No.4

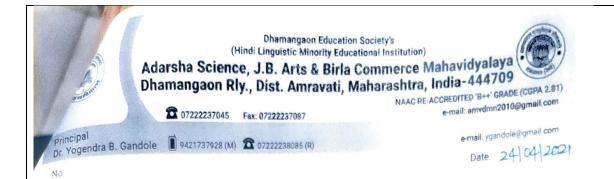
The College needs to expand its research activities by encouraging major and minor research projects to promote the culture of research. It was observed that the number of research papers published seemed to be decreasing, a condition that needed immediate attention. The IQAC resolved to direct the Research and Development Committee/Research Promotion Cell to pay heed to the issue of publication so that it can be increased in near future. It was also suggested that the project proposals be submitted to various funding agencies like UGC, DST, DBT etc. and the faculty members be intimated by circulating notification thereof from time to time.

The resolution was passed unanimously.

Mullingle

PRINCIPAL Adarsha Science J. B. Arts & Birla Comm. Mahavidyalaya Dhamangaon Rly.





Internal Quality Assurance Cell

Minutes of Meeting

Item No.1

Confirmation of minutes of the last meeting.

Coordinator IQAC read out the minutes of last meeting held on 30/12/2020 and requested the house for the confirmation of minutes of the last meeting. The minutes were confirmed unanimously.

Discussion on the Action Taken Reports on perspective plan submitted by HODs and conveners of committees.

Dr. A.G. Naranje as the Co-ordinator of IOAC introduced the action taken report submitted by the conveners of various committees and heads of the Departments. It was reviewed that the reports submitted by the concerned are as per the perspective plan submitted last year. It was found that almost all the assigned activities have been accomplished by the concerned faculty members. The members/Principal expressed their satisfaction over the activities completed throughout the year.

Item No. 3

Discussion on feedback received from the stakeholders.

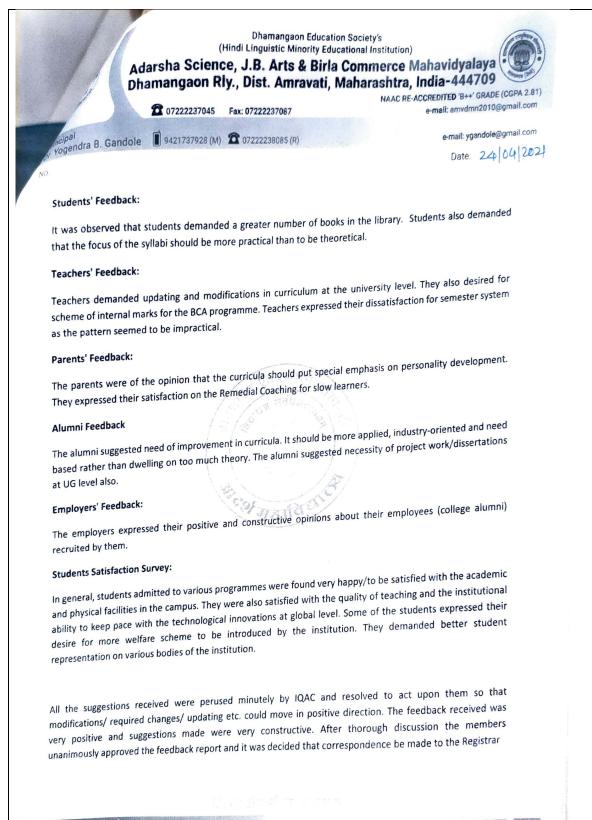
Resolution No.3

Discussion on feedback received from the stakeholders.

Prof. R.R. Dahake submitted feedback analysis report prepared by the feedback committee. In order to bring qualitative changes in academics, feedback mechanism plays a very important role. Hence the feedback committee collected structured feedback from all the stakeholders throughout the academic year. Feedback collected was analysed systematically and the observations and suggestions received were placed before the house. It was resolved to submit the feedback analysis report to the administration/Principal?? so as to place it before the College Development Committee to guide for necessary action.

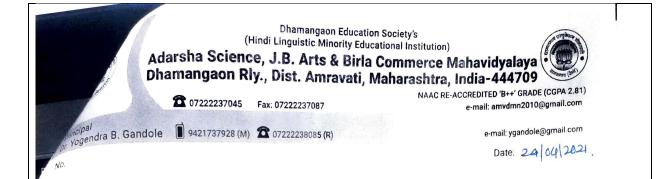
Website: www.adarshamv.org

Address: Anjansingi Road, Dhamangaon Railway, District Amravati, Maharashtra, India 444709



Website: www.adarshamv.org

Address: Anjansingi Road, Dhamangaon Railway, District Amravati, Maharashtra, India 444709



of the SGB Amravati University, Amravati regarding updation of existing curriculum at the university level for some programmes.

Item No.04

Discussion on Alumni Association and its activities

ResolutionNo.04

Dr. S.A. Rodge, Convener, Alumni Association briefed the meeting on the status of Alumni Association and the activities undertaken in the academic year 2020-2021. He intimated that the meeting of the association was held on 28th March 2021 in which it was decided to apply for the registration of the association. He further shared that the second meeting of alumni association was held on 29th March 2021 with an objective to motivate the students for registration in alumni association. In the meeting held, the alumni suggested some changes to be made in the contents of the curricula during the restructuring of syllabi at University level. The members expressed their comments of satisfaction for proactive role played by the association. The coordinator IQAC, Dr. A.G. Naranje proposed the vote of thanks and meeting got concluded with the permission of the chair.

Mullicule PRINCIPAL Adarsha Science J. B. Arts

& Birla Comm. Mahavidyalaya Dhamangaon Rly.

Website: www.adarshamv.org Address: Anjansingi Road, Dhamangaon Railway, District Amravati, Maharashtra, India 444709

ndia 444709

FEEDBACK 2020-2021

STUDENT FEEDBACK ON CURRICULUM 2020-21

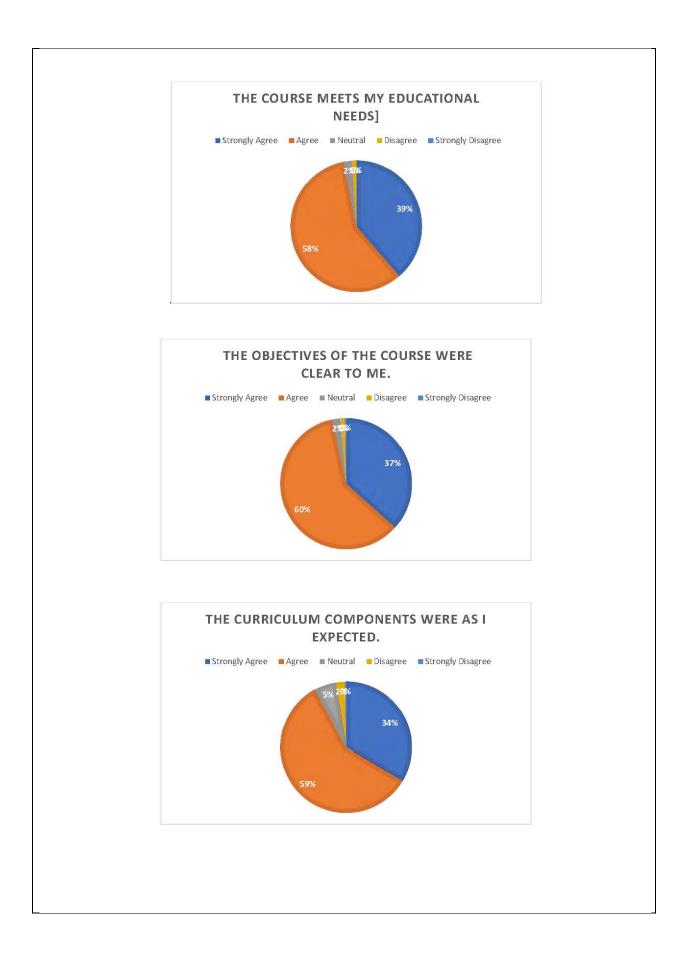
Science Faculty Under-Graduate

Questions/ Responses	The course meets my educationa l needs	The objectives of the course were clear to me.	The curriculum component s were as I expected.	The course introduce d me to new knowledge and methods.	Contemporar y relevance was found in the curriculum.	I found the course useful for getting a job.	The curriculu m structure seemed neat.	The various component s of the curriculum seemed equally important.
Strongly Agree	38.7	36.6	33.6	53.6	28.7	44.9	34.9	37.0
Agree	58.2	59.9	58.6	42.8	61.3	47.6	58.6	55.8
Neutral	2.1	2.1	5.5	2.7	7.2	5.1	4.1	4.5
Disagre e	1.0	1.0	2.1	0.3	1.7	1.0	1.4	1.7
Strongly Disagre e	0.0	0.3	0.3	0.7	1.4	1.4	1.0	1.0

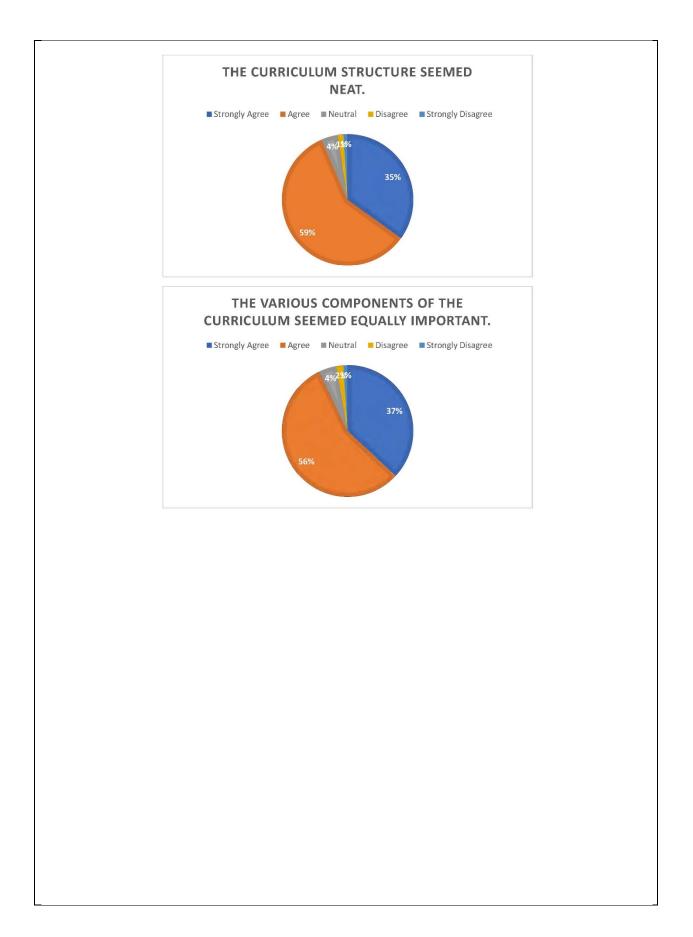
Response Table in Percentage

SUMMARY

- 1. The course meets my educational needs Above 96.9% students Strongly agree or agree on the statement.
- 2. 96.6 % students Strongly agree or agree with statement The objectives of the course were clear to me.
- 3. 93.1% students strongly agree or agree with statement The curriculum components were as I expected.
- 4. 96.3% students strongly agree or agree with statement The course introduced me to new knowledge and methods.
- 5. 89.3% students strongly agree or agree with statement Contemporary relevance was found in the curriculum.
- 6. 92.5% students strongly agree or agree with statement I found the course useful for getting a job.
- 7. 93.5% students strongly agree or agree with statement The curriculum structure seemed neat.
- 8. 93.8% students strongly agree or agree with statement The various components of the curriculum seemed equally important.







STUDENT FEEDBACK ON CURRICULUM 2020-21

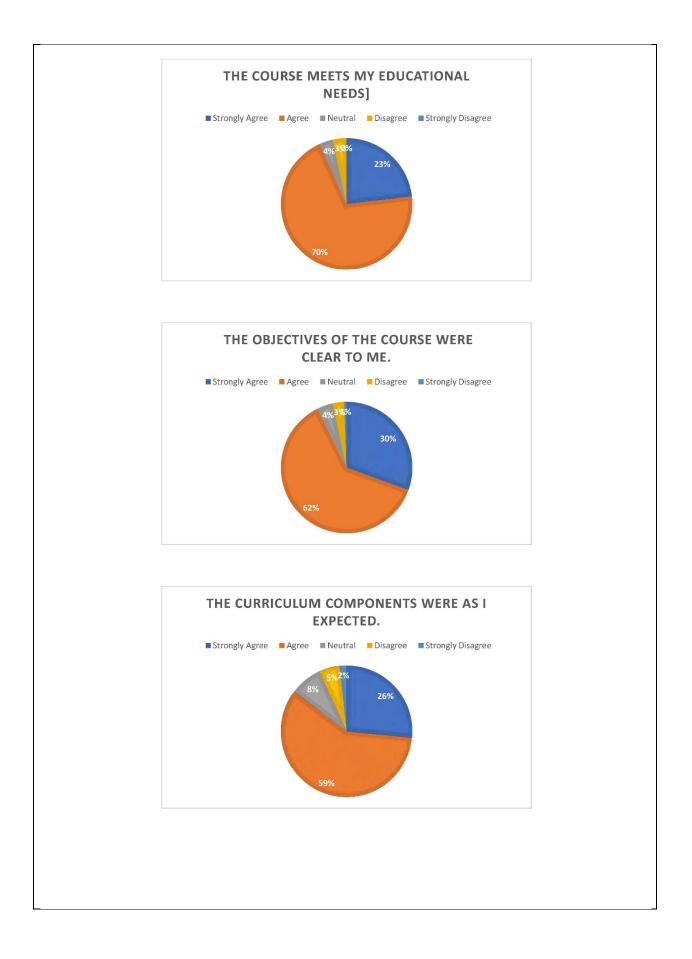
Science Faculty Under-Graduate

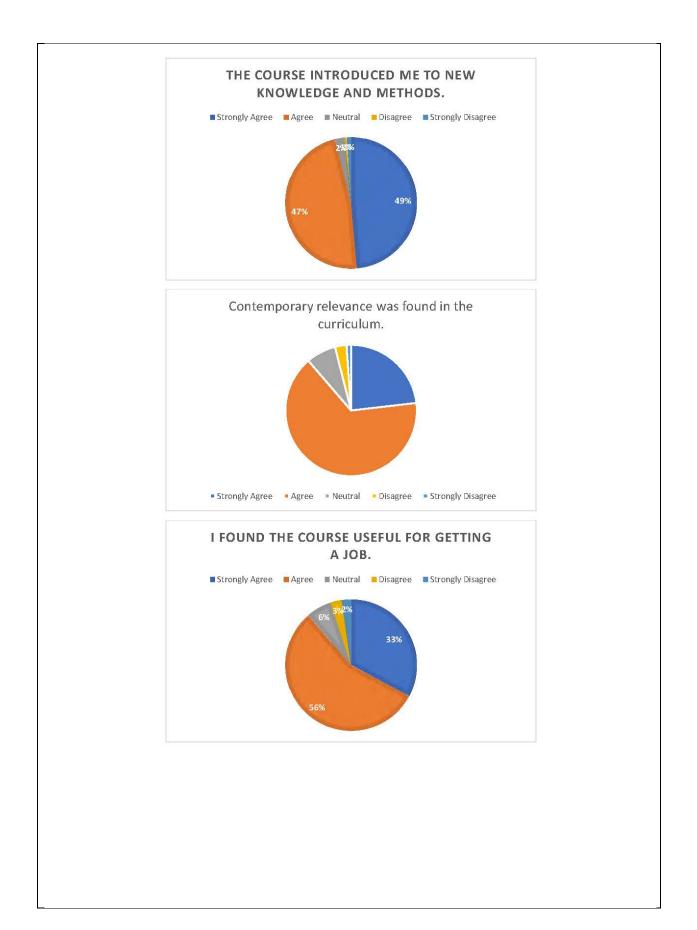
Questions/ Responses	The course meets my educationa l needs	The objectives of the course were clear to me.	The curriculum component s were as I expected.	The course introduce d me to new knowledge and methods.	Contemporar y relevance was found in the curriculum.	I found the course useful for getting a job.	The curriculu m structure seemed neat.	The various component s of the curriculum seemed equally important.
Strongly Agree	38.7	36.6	33.6	53.6	28.7	44.9	34.9	37.0
Agree	58.2	59.9	58.6	42.8	61.3	47.6	58.6	55.8
Neutral	2.1	2.1	5.5	2.7	7.2	5.1	4.1	4.5
Disagre e	1.0	1.0	2.1	0.3	1.7	1.0	1.4	1.7
Strongly Disagre e	0.0	0.3	0.3	0.7	1.4	1.4	1.0	1.0

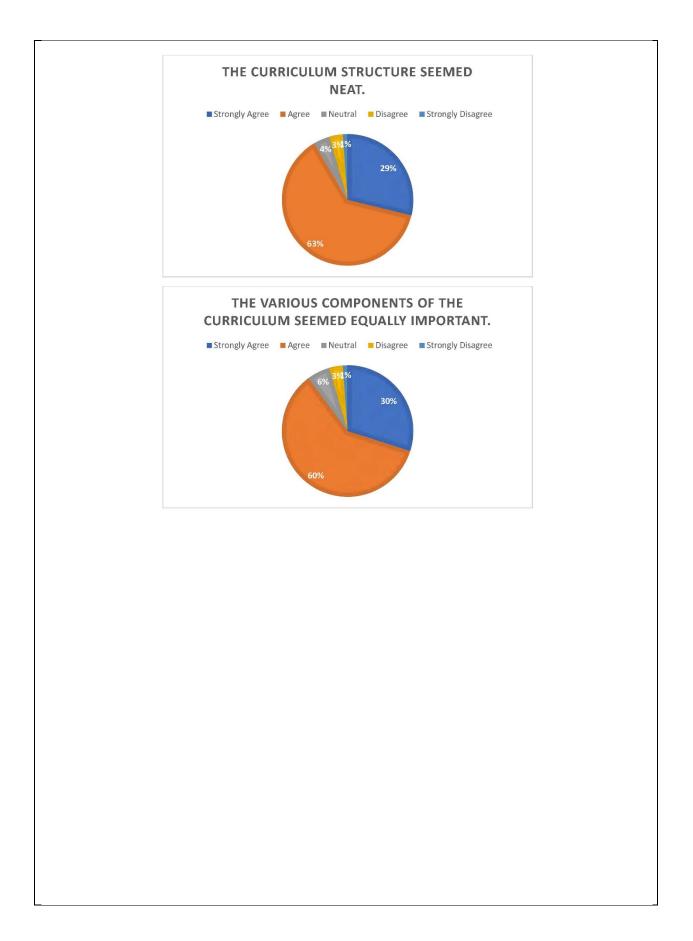
Response Table in Percentage

SUMMARY

- 1. The course meets my educational needs Above 96.9% students Strongly agree or agree on the statement.
- 2. 96.6 % students Strongly agree or agree with statement The objectives of the course were clear to me.
- 3. 93.1% students strongly agree or agree with statement The curriculum components were as I expected.
- 4. 96.3% students strongly agree or agree with statement The course introduced me to new knowledge and methods.
- 5. 89.3% students strongly agree or agree with statement Contemporary relevance was found in the curriculum.
- 6. 92.5% students strongly agree or agree with statement I found the course useful for getting a job.
- 7. 93.5% students strongly agree or agree with statement The curriculum structure seemed neat.
- 8. 93.8% students strongly agree or agree with statement The various components of the curriculum seemed equally important.







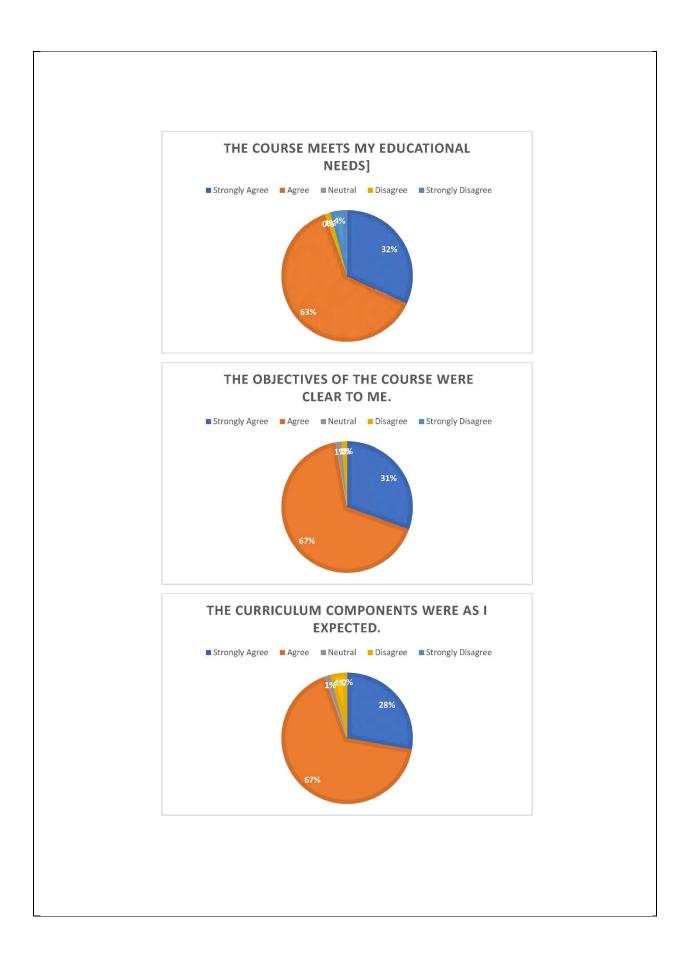
Arts Faculty Under-Graduate

Response Table in Percentage

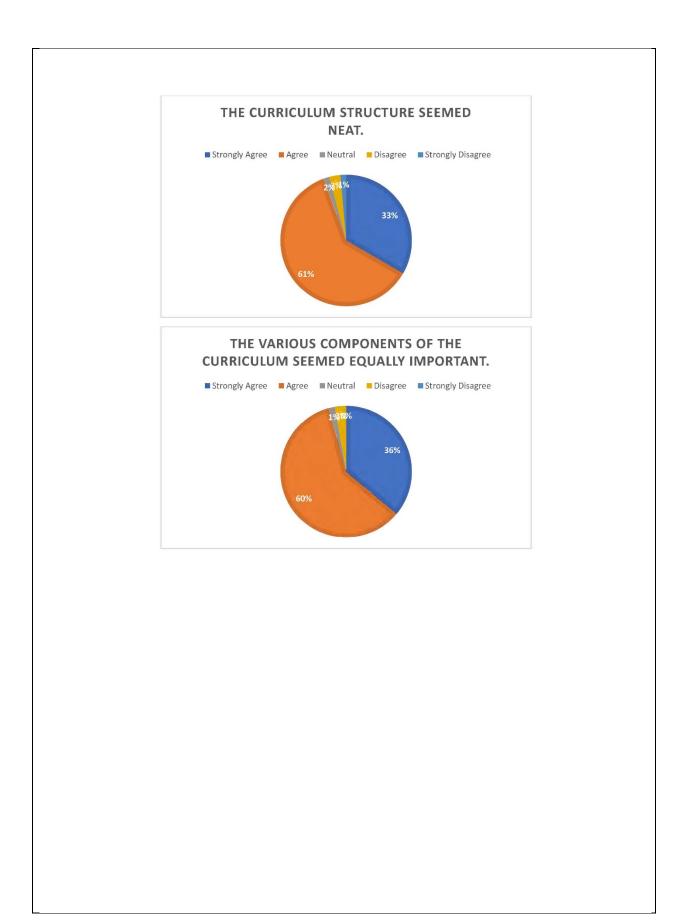
Questions/ Responses	The course meets my educational needs]	The objectives of the course were clear to me.	The curriculum components were as I expected.	The course introduced me to new knowledge and methods.	Contemporary relevance was found in the curriculum.	I found the course useful for getting a job.	The curriculum structure seemed neat.	The various components of the curriculum seemed equally important.
Strongly Agree	31.9	30.6	27.8	41.7	29.2	38.9	33.3	36.1
Agree	62.5	66.7	66.7	56.9	69.4	52.8	61.1	59.7
Neutral	0.0	1.4	1.4	0.0	0.0	4.2	1.4	1.4
Disagree	1.4	1.4	4.2	1.4	1.4	2.8	2.8	2.8
Strongly Disagree	4.2	0.0	0.0	0.0	0.0	1.4	1.4	0.0

SUMMARY

- 1. The course meets my educational needs Above 96.9% students Strongly agree or agree on the statement.
- 2. 94.4 % students Strongly agree or agree with statement The objectives of the course were clear to me.
- 3. 97.2% students strongly agree or agree with statement The curriculum components were as I expected.
- 4. 95.6% students strongly agree or agree with statement The course introduced me to new knowledge and methods.
- 5. 98.6% students strongly agree or agree with statement Contemporary relevance was found in the curriculum.
- 6. 98.6% students strongly agree or agree with statement I found the course useful for getting a job.
- 7. 91.2% students strongly agree or agree with statement The curriculum structure seemed neat.
- 8. 94.8% students strongly agree or agree with statement The various components of the curriculum seemed equally important.







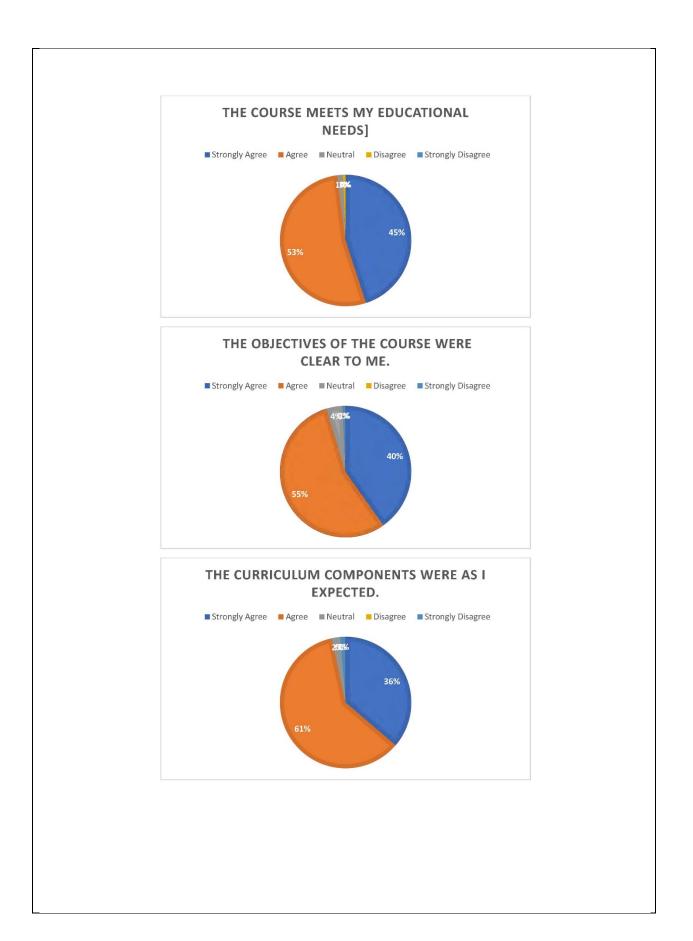
Science Faculty Post-Graduate (M.Sc.)

Questions/ Responses	The course meets my educational needs]	The objectives of the course were clear to me.	The curriculum components were as I expected.	The course introduced me to new knowledge and methods.	Contemporary relevance was found in the curriculum.	I found the course useful for getting a job.	The curriculum structure seemed neat.	The various components of the curriculum seemed equally important.
Strongly Agree	45.0	40.3	36.2	55.7	36.2	44.3	40.9	45.0
Agree	53.0	55.0	60.4	40.3	56.4	51.0	55.0	51.7
Neutral	1.3	4.0	2.0	3.4	6.0	3.4	2.0	2.0
Disagree	0.7	0.0	0.0	0.0	0.7	0.0	0.7	0.0
Strongly Disagree	0.0	0.7	1.3	0.7	0.7	1.3	1.3	1.3

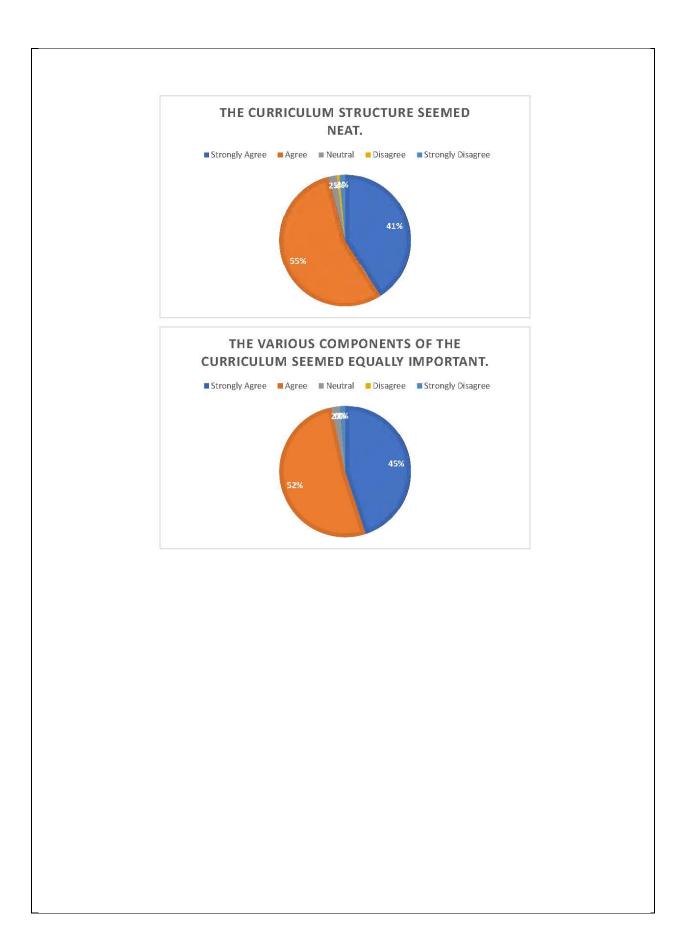
Response Table in Percentage

SUMMARY

- 1. The course meets my educational needs Above 96.9% students Strongly agree or agree on the statement.
- 2. 98 % students Strongly agree or agree with statement The objectives of the course were clear to me.
- 3. 95.3% students strongly agree or agree with statement The curriculum components were as I expected.
- 4. 96.7% students strongly agree or agree with statement The course introduced me to new knowledge and methods.
- 5. 96% students strongly agree or agree with statement Contemporary relevance was found in the curriculum.
- 6. 95.3% students strongly agree or agree with statement I found the course useful for getting a job.
- 7. 96% students strongly agree or agree with statement The curriculum structure seemed neat.
- 8. 96.7% students strongly agree or agree with statement The various components of the curriculum seemed equally important.







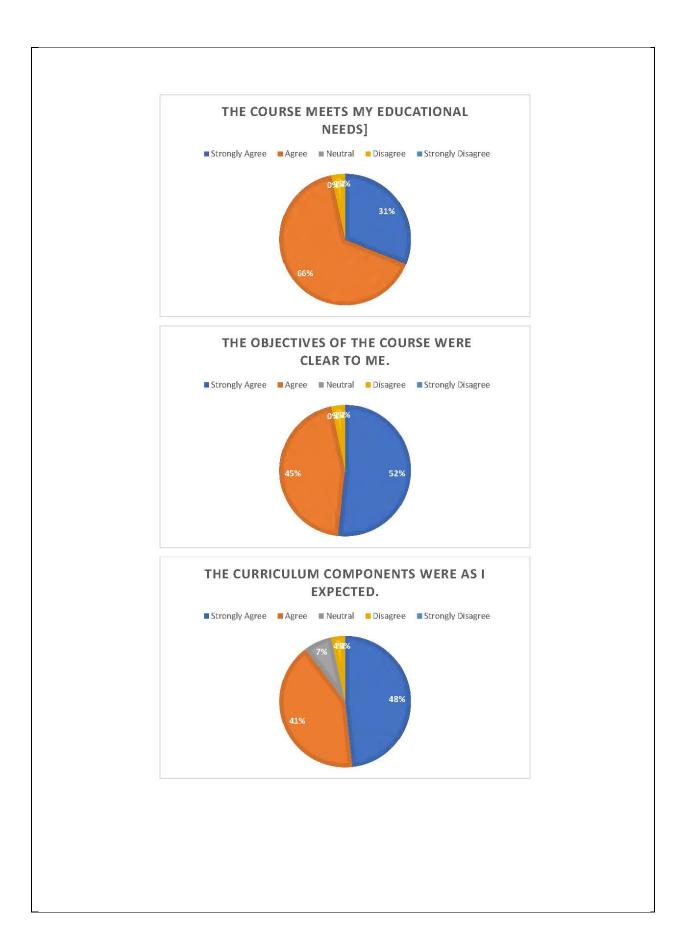
Commerce Faculty Post-Graduate (M. Com)

Questions/ Responses	The course meets my educational needs]	The objectives of the course were clear to me.	The curriculum components were as I expected.	The course introduced me to new knowledge and methods.	Contemporary relevance was found in the curriculum.	I found the course useful for getting a job.	The curriculum structure seemed neat.	The various components of the curriculum seemed equally important.
Strongly Agree	31.0	51.7	48.3	48.3	41.4	51.7	37.9	55.2
Agree	65.5	44.8	41.4	48.3	55.2	41.4	55.2	41.4
Neutral	0.0	0.0	6.9	3.4	3.4	6.9	6.9	3.4
Disagree	3.4	3.4	3.4	0.0	0.0	0.0	0.0	0.0
Strongly Disagree	0.0	0.0	0.0	0.0	0.0	0.0	0.0	0.0

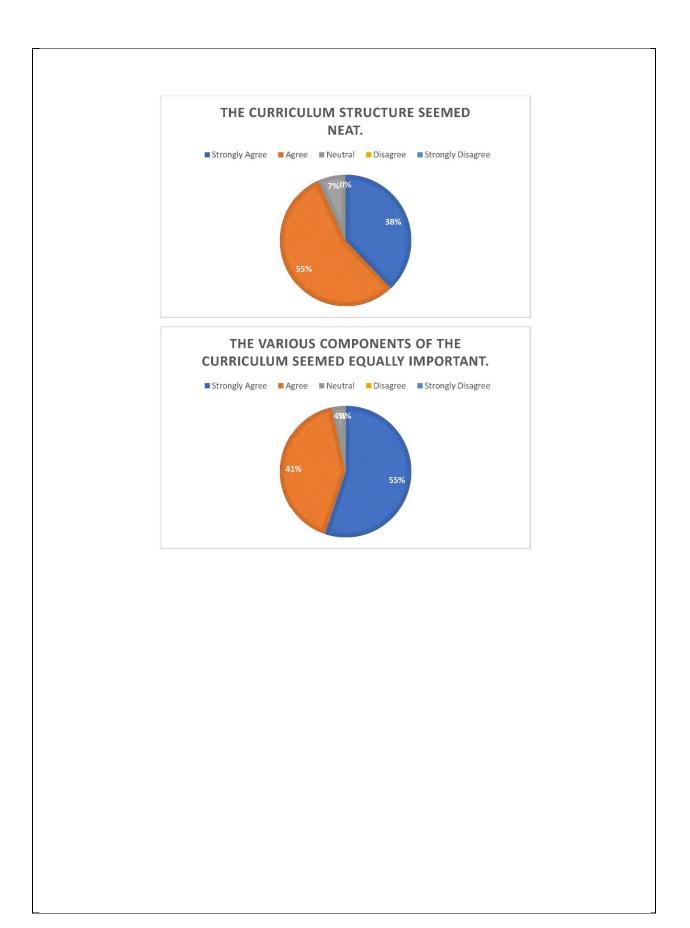
Response Table in Percentage

SUMMARY

- 1. The course meets my educational needs Above 96.9% students Strongly agree or agree on the statement.
- 2. 96.6 % students Strongly agree or agree with statement The objectives of the course were clear to me.
- 3. 96.6% students strongly agree or agree with statement The curriculum components were as I expected.
- 4. 90% students strongly agree or agree with statement The course introduced me to new knowledge and methods.
- 5. 96.6% students strongly agree or agree with statement Contemporary relevance was found in the curriculum.
- 6. 92.1% students strongly agree or agree with statement I found the course useful for getting a job.
- 7. 92.1% students strongly agree or agree with statement The curriculum structure seemed neat.
- 8. 96.6% students strongly agree or agree with statement The various components of the curriculum seemed equally important.







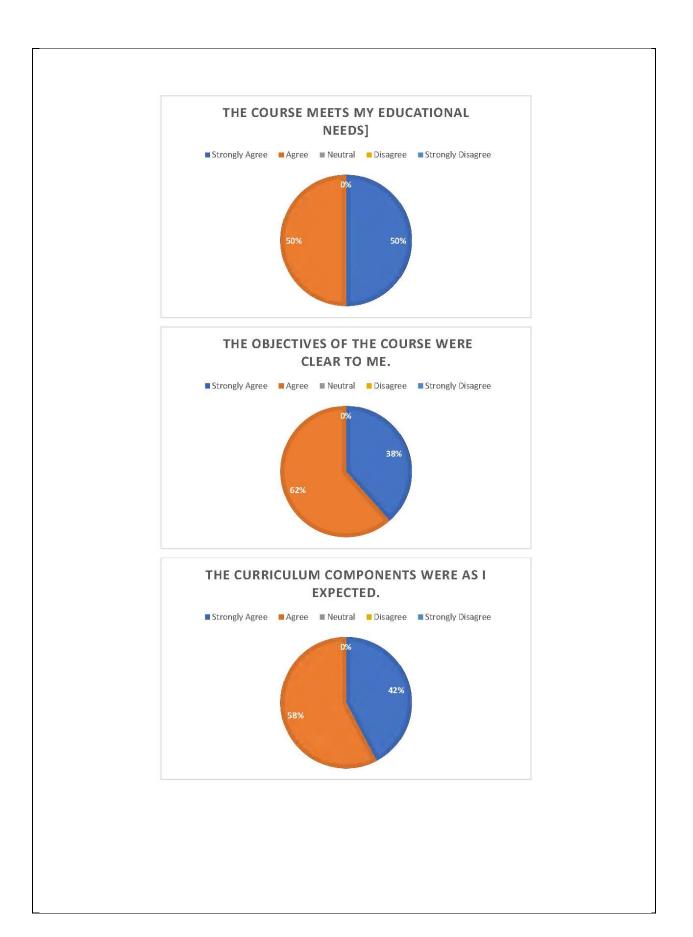
Arts Faculty Post-Graduate (M. A.-Economics)

Questions/ Responses	The course meets my educational needs]	The objectives of the course were clear to me.	The curriculum components were as I expected.	The course introduced me to new knowledge and methods.	Contemporary relevance was found in the curriculum.	I found the course useful for getting a job.	The curriculum structure seemed neat.	The various components of the curriculum seemed equally important.
Strongly Agree	50.0	38.5	42.3	50.0	34.6	42.3	38.5	38.5
Agree	50.0	61.5	57.7	50.0	65.4	53.8	61.5	57.7
Neutral	0.0	0.0	0.0	0.0	0.0	3.8	0.0	3.8
Disagree	0.0	0.0	0.0	0.0	0.0	0.0	0.0	0.0
Strongly Disagree	0.0	0.0	0.0	0.0	0.0	0.0	0.0	0.0

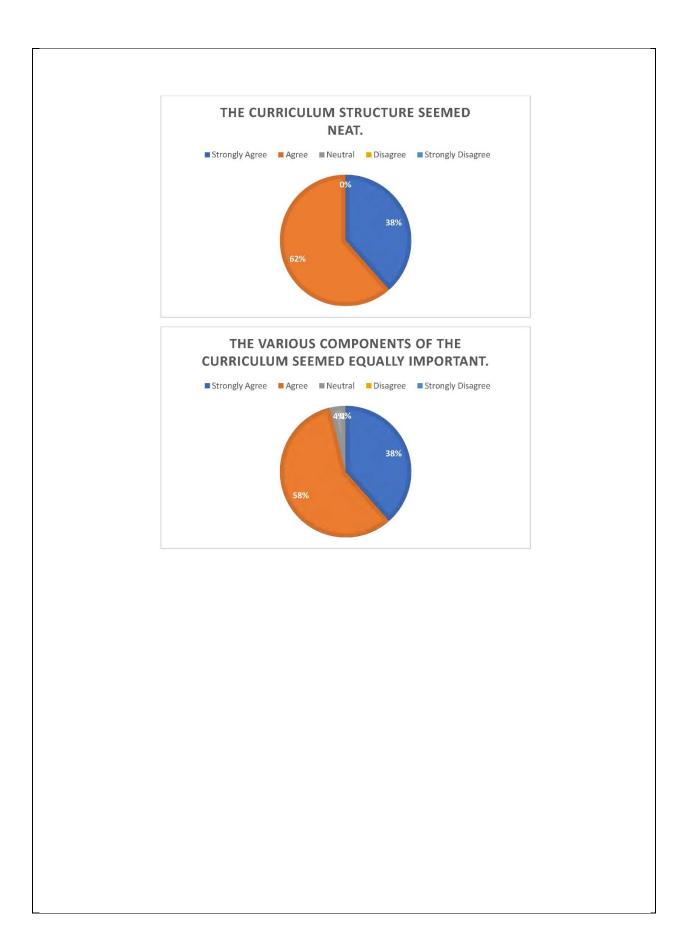
Response Table in Percentage

SUMMARY

- 1. The course meets my educational needs Above 96.9% students Strongly agree or agree on the statement.
- 2. 100 % students Strongly agree or agree with statement The objectives of the course were clear to me.
- 3. 100% students strongly agree or agree with statement The curriculum components were as I expected.
- 4. 100% students strongly agree or agree with statement The course introduced me to new knowledge and methods.
- 5. 100% students strongly agree or agree with statement Contemporary relevance was found in the curriculum.
- 6. 96.2% students strongly agree or agree with statement I found the course useful for getting a job.
- 7. 100% students strongly agree or agree with statement The curriculum structure seemed neat.
- 8. 96.2% students strongly agree or agree with statement The various components of the curriculum seemed equally important.







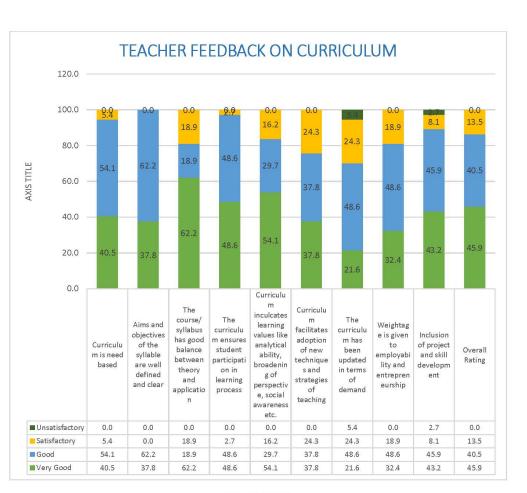
EMPLOYER FEEDBACK ON CURRICULUM 2020-21



SUMMARY

EMPLOYER Feedback on Curriculum

- This feedback has taken from different employer from various sectors. There are 05 employer given offline feedback on 06 parameters.
- Curriculum relevant for employability: 100 % employer was strongly agree with current curriculum strong enough to provide employability to students.
- Curriculum sufficient to meet the needs of Industry.: 80 % employer was strongly agree with Curriculum sufficient to meet the needs of Industry and 20% employer said they are Agree on this statement.
- Curriculum help in enhancing students intellectual: -100 % employer was strongly agree with Curriculum help in enhancing students intellectual.
- Curriculum effective in developing Creative thinking: 100 % employer was strongly agree with Curriculum effective in developing Creative thinking in the students.
- Curriculum Application Based: 100 % employer was strongly agree with Curriculum Application Based.
- Curriculum bridges the gap between Industry & Academic: 80 % employer was strongly agree with Curriculum bridges the gap between Industry & Academic and 20% employer said they are neutral on this statement.



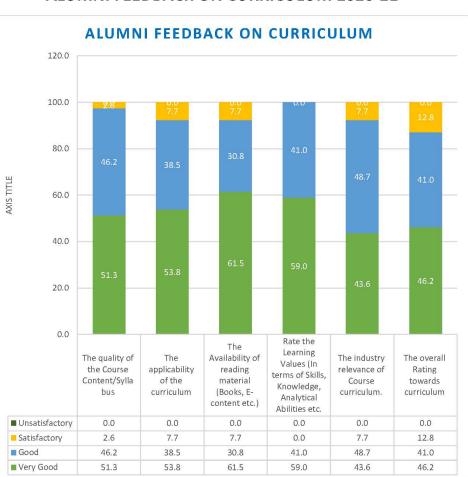
TEACHER FEEDBACK ON CURRICULUM 2020-21

SUMMARY

Teacher Feedback on Curriculum

- This feedback has taken from different faculty (Science, Commerce, Arts etc.) subject teacher from Adarsha Mahavidylaya, Dhamangaon Rly. There are 37 teachers given offline feedback on 10 parameters.
- Curriculum is need based: 40.5 % respondent said very good, 54.1% said good and 5.4% respondent said Satisfactory on this parameter.
- Aims and objectives of the syllable are well defined and clear: 37.8 % respondent said very good, 62.2% said good on this parameter.
- The course/ syllabus has good balance between theory and application: 62.2 % respondent said very good, 18.9% said good and 18.9% respondent said Satisfactory on this parameter.

- The curriculum ensures student participation in learning process: 48.6% respondent said very good, 48.6% said good and 2.7% respondent said Satisfactory on this parameter.
- Curriculum inculcates learning values like analytical ability, broadening of perspective, social awareness etc.: 54.1 % respondent said very good, 29.7% said good and 16.2% respondent said Satisfactory on this parameter.
- Curriculum facilitates adoption of new techniques and strategies of teaching: 37.8 % respondent said very good, 37.8 % said good and 24.3% respondent said Satisfactory on this parameter
- The curriculum has been updated in terms of demand: 21.6 % respondent said very good, 48.6% said good and 24.3% respondent said Satisfactory, and 5.4% respondent are unsatisfactory on this parameter
- Weightage is given to employability and entrepreneurship: 32.4 % respondent said very good, 48.6% said good and 18.9% respondent said Satisfactory on this parameter.
- Inclusion of project and skill development: 43.2 % respondent said very good, 45.9% said good and 8.1% respondent said Satisfactory and 2.7% Unsatisfactory on this parameter.
- Overall Rating: 45.9 % respondent said very good, 40.5% said good and 13.5% respondent said Satisfactory on this parameter.



ALUMNI FEEDBACK ON CURRICULUM 2020-21

SUMMARY

Alumni Feedback on Curriculum

- This feedback has taken from different faculty (Science, Commerce, Arts etc.) passed out students from Adarsha Mahavidylaya, Dhamangaon Rly. There are 40 alumni given online feedback on six parameters.
- From the above data the quality of the Course Content/Syllabus 51.3% alumni said Very Good 46.2% said Good and 2.6 % alumni said satisfactory.
- From the above data the applicability of the curriculum 53.8% alumni said Very Good 38.5% said Good and 7.7 % alumni said satisfactory.
- From the above data The Availability of reading material (Books, E-content etc.) 61.5% alumni said Very Good 30.8% said Good and 7.7% alumni said satisfactory.
- From the above data Rate, the Learning Values (In terms of Skills, Knowledge, Analytical Abilities etc. 59% alumni said Very Good 41% said Good and 7.7 % alumni said satisfactory.
- From the above data the industry relevance of Course curriculum 43.6% alumni said Very Good 48.7% said Good and 7.7% alumni said satisfactory.
- From the above data the overall Rating towards curriculum 46% alumni said Very Good 41% said Good and 12.8 % alumni said satisfactory.

2020-21

The following issued raised by the Alumni Feedback on Curriculum through the feedback and action taken for those issues by the college during 2020-21. Based on the feedback and the action taken are illustrated in the following table

S. No	FEEDBACK	ACTION TAKEN
1.	Alumni suggest that college should start job oriented short term certificate courses in Tally, Stock Market, Web designing, Communication Skills, Vermicompost, Latex etc.	Concerned Department conduct add on courses or certificate courses in trending areas for the development of the students.
2.	Keep course content updated and must invite more industry expert in the college for knowledge Upgration about industry.	Concerned departments & Cell conducted various industry relevance program for students like Guest Lecture, Seminar, Talk show & short courses.
3	College must focus on soft skills of the students	Department of English conduct add on course on communication skills, one-week soft skill workshop for the students. College also conduct Mock Test for the students for development Interview skill among the students.

2020-21

The following issued raised by the Employer Feedback on Curriculum through the feedback and action taken for those issues by the college during 2020-21. Based on the feedback and the action taken are illustrated in the following table

S. No	FEEDBACK	ACTION TAKEN
1.	20 % Employer are neutral on Curriculum bridges the gap between Industry & Academic	College conducted various add on courses like Tally, Communication skills, Vermicompost, Web Designing etc. to bridge the gap between the industry and Academic.
2.	Employers suggest that course content must be industry relevant.	Concerned departments & Cell conducted various industry relevance program for students like Guest Lecture, Seminar, Talk show, workshop & short courses.
3	Provide student internship program to the students in summer vacation.	Every department in the college encouraging their students to go on internship.

2020-21

The following issued raised by the Students on Curriculum through the feedback and action taken for those issues by the college during 2020-21.

Based on the feedback and the action taken are illustrated in the following table

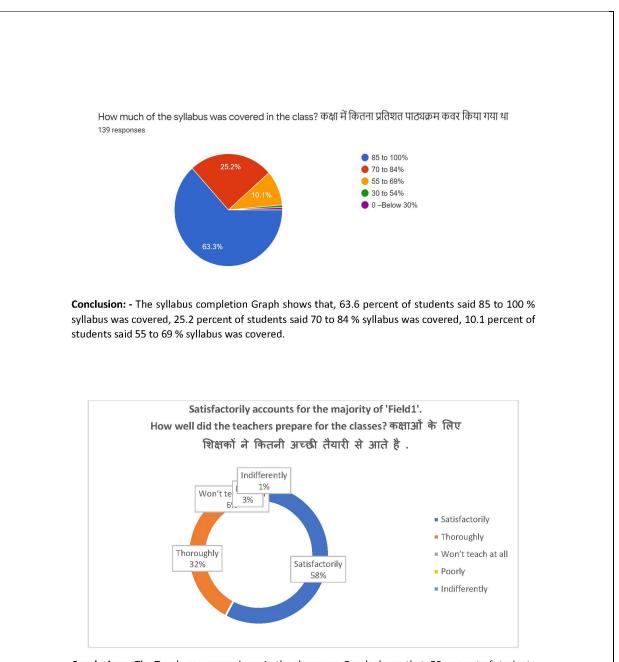
S. No	FEEDBACK	ACTION TAKEN
1.	According to student's feedback data & suggestion college need to conduct field trip, Industrial visit, Guest Lecture, Student Seminar etc.	College has decided to increase the frequency of practical training programs, industry guest lectures, field study, Case study, Internship programs, student seminars etc.
2.	According to the students feedback they suggested college need start new add on courses in the college.	As per the demand of the student's college started various add on courses in the college at minimum fees for students.
3.	According to the feedback of the student's college teacher should use more audio-visual content while teaching the syllabus.	As per the feedback received from the student's college teacher use more ICT based teaching for better understanding of the students.
4.	Counselling and the need for career guidance was insisted	The Students Guidance Bureau and Career Counselling Cell is established in the campus. The cell helped the students to have access to counselling both career and personal.
5	students suggested syllabus is outdated and lengthy not relevant to the current industry need.	Our college is affiliated to SGBAU, Amravati, all the courses' syllabi is developed, designed & managed by Board of Studies of SGBAU, Amravati. Curriculum development done by Board of studies. College sends a letter to Board of Studies for updating in syllabus of various courses.
6	Student Suggest more online notes needed for the study.	With use of Teacher Subject blog, Google Classroom notes, e-books, pdf, weblink, website name uploaded by the teacher.

2020-21

The following issued raised by the Teachers Feedback on Curriculum through the feedback and action taken for those issues by the college during 2020-21. Based on the feedback and the action taken are illustrated in the following table

S. No	FEEDBACK	ACTION TAKEN
1.	5.4% Teacher responded syllabus of courses not updated as per industry demand & 2.7 % Teacher unsatisfactory on inclusion of project and skills development in the degree syllabus.	Our college is affiliated to SGBAU, Amravati, all the courses' syllabi is developed, designed & managed by Board of Studies of SGBAU, Amravati. Curriculum development done by Board of studies. College sends a letter to Board of Studies for updating in syllabus of various courses.
2.	 Department of Commerce Teacher Suggest following issue: - Include More advanced version of windows and Microsoft office, Google tools in 1st year CFS subject. Marketing should be the compulsory subject for B. Com degree. Business communication subject must include in B. Com Syllabus. Minimize the Length of Business Environment Syllabus Change the Syllabus of E-commerce & Legal Security many topics now outdated. Project Should be Compulsory Subject for M. Com 	Our college is affiliated to SGBAU, Amravati, all the courses' syllabi is developed, designed & managed by Board of Studies of SGBAU, Amravati. Curriculum development done by Board of studies. College sends a letter to Board of Studies for updating in syllabus of various courses.

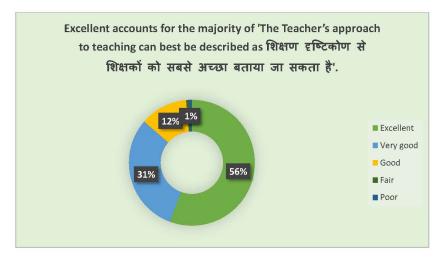




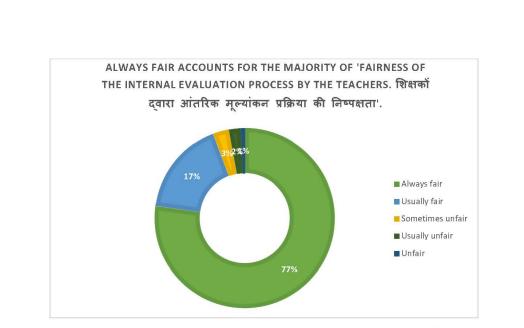
Conclusion: - The Teachers preparedness in the classroom Graph shows that, 58 percent of students said they are satisfactorily, 32 percent of students said they are Thoroughly, 6 percent of students said Won't teach at all, 3 percent of students said Poorly,1 percent of students said Indifferently.

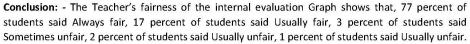


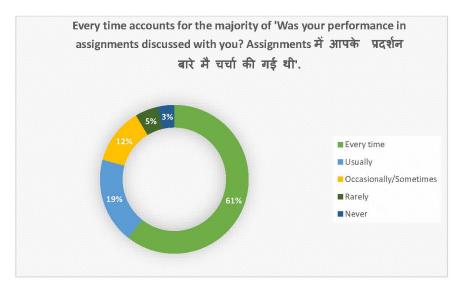
Conclusion: - The Teachers communication with students Graph shows that, 77 percent of students said Always effective, 11 percent of students said Sometimes effective, 6 percent of students said Just satisfactorily, 4 percent of students said Very Poor communication, 2 percent of students said Generally ineffective.



Conclusion: - The Teacher's approach to teaching Graph shows that, 56 percent of students said Excellent, 31 percent of students said Very good, 12 percent of students said Good, 1 percent of students said Poor.







Conclusion: - The performance in assignments discuss Graph shows that, 61 percent of students said Every time, 19 percent of students said Usually, 12 percent of students said Sometimes, 5 percent of students said Rarely, 3 percent of students said Never.

 Regularly accounts for the majority of 'The institute takes active interest in promoting internship, student exchange, field visit opportunities for students. आपके संस्थान प्रशिक्षण, छात्रा विनिमय, क्षेत्र की यात्रा के अवसर में रुचि होती है '.

 में रुचि होती है '.

 • Regularly

 • Regularly

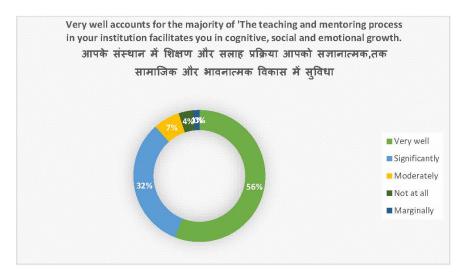
 • Sometimes

 • Often

 • Never

 • Rarely

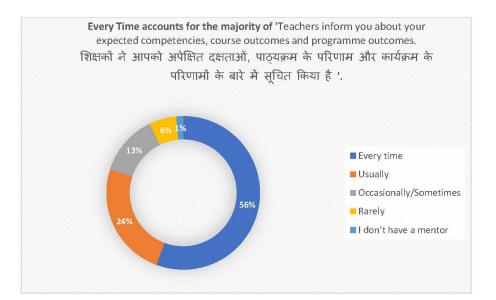
Conclusion: - The institute takes active interest in promoting internship, student exchange, field visit opportunities for students Graph shows that, 54 percent of students said Regularly, 29 percent of students said Sometimes, 7 percent of students said Often, 5 percent of students said Neve, 5 Percent of students said Rarely.



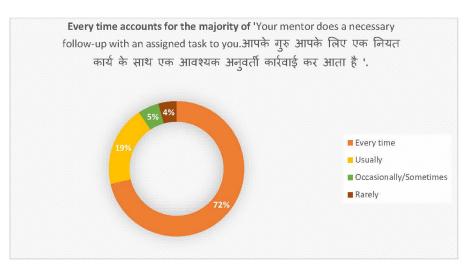
Conclusion: - 'The teaching and mentoring process in your institution facilitates you in cognitive, social and emotional growth for students Graph shows that, 56 percent of students said Very Well, 32 percent of students said Significantly, 7 percent of students said Moderately, 4 percent of students said Not at all, 1 Percent of students said Marginally.



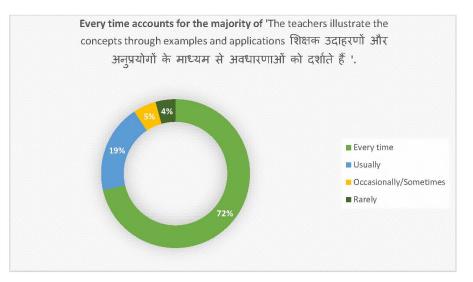
Conclusion: - The institution provides multiple opportunities to learn and grow for students Graph shows that, 53 percent of students said Agree, 24 percent of students said Strongly agree, 11 percent of students said Strongly disagree, 6 percent of students said Disagree, 6 Percent of students said Neutral.



Conclusion: - The Teachers inform you about your expected competencies, course outcomes and programme outcomes for students Graph shows that, 56 percent of students said Every time, 24 percent of students said Usually, 13 percent of students said Sometimes, 6 percent of students said Rarely,1 Percent of students said I don't have a mentor.



Conclusion: - The Your mentor does a necessary follow-up with an assigned task to you for students Graph shows that, 72 percent of students said Every time, 19 percent of students said Usually, 5 percent of students said Sometimes, 4 percent of students said Rarely.



Conclusion: - The teachers illustrate the concepts through examples and applications for students Graph shows that, 72 percent of students said Every time, 19 percent of students said Usually, 5 percent of students said Sometimes, 4 percent of students said Rarely.

 Fully accounts for the majority of 'The teachers identify your strengths and encourage you with providing right level of challenges. शिक्षक आपकी ताकत की पहचान करते हैं और आपको चुनौतियों के सही स्तर प्रदान करने के साथ प्रोत्साहित करते हैं '.

 प्रोत्साहित करते हैं '.

 Fully

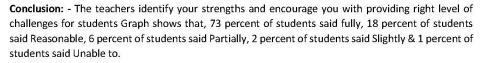
 Fully

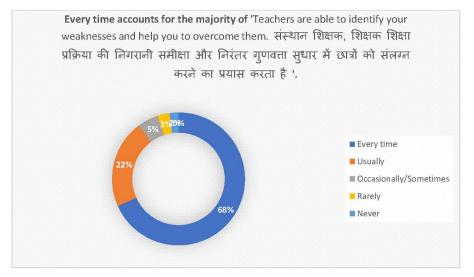
 Partially

 Slightly

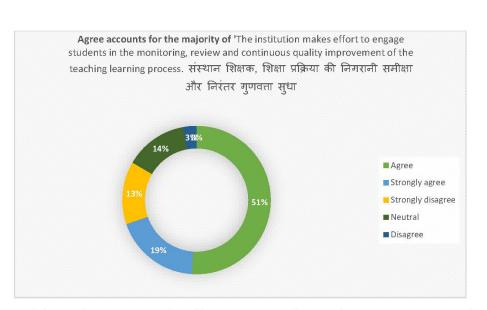
 Slightly

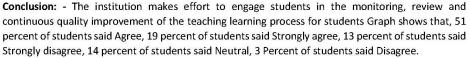
 Unable to

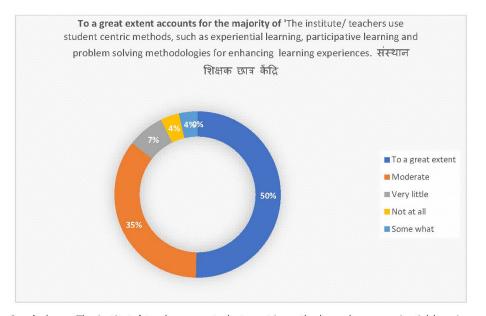




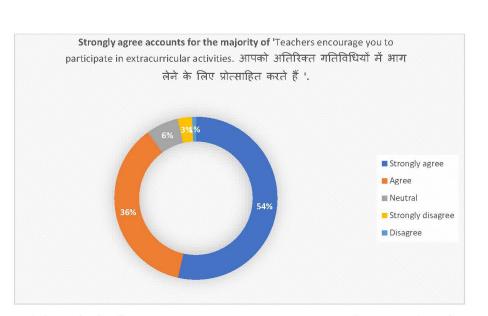
Conclusion: - The Teachers are able to identify your weaknesses and help you to overcome them for students Graph shows that, 68 percent of students said Every time, 22 percent of students said Usually, 5 percent of students said Sometimes, 3 percent of students said Rarely & 2 % percent off students said Never.



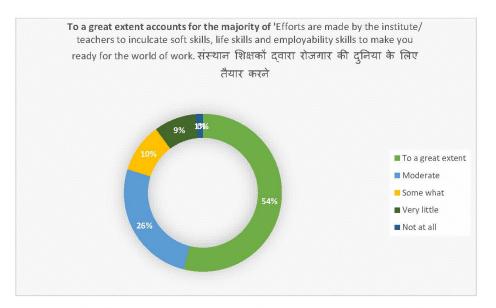




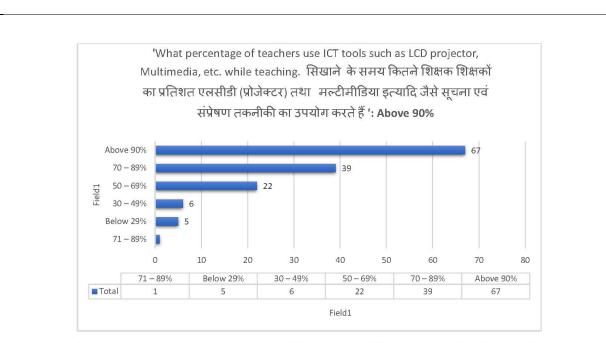
Conclusion: - The institute/ teachers use student centric methods, such as experiential learning, participative learning and problem-solving methodologies for enhancing learning experience for students Graph shows that, 50 percent of students said To a great extent, 35 percent of students said Moderate, 7 percent of students said Very little, 4 percent of students said Not at all, 4 Percent of students said Somewhat.



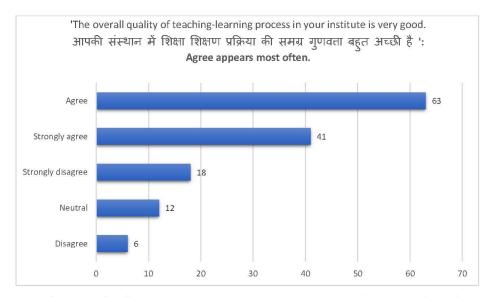
Conclusion: - The 'Teachers encourage you to participate in extracurricular activities for students Graph shows that, 54 percent of students said Strongly Agree, 36 percent of students said Agree, 6 percent of students said Neutral, 3 percent of students said Strongly disagree, 1 Percent of students said Disagree.



Conclusion: - The Efforts are made by the institute/ teachers to inculcate soft skills, life skills and employability skills for students Graph shows that, 54 percent of students said To a great extent, 26 percent of students said Moderate, 09 percent of students said Very little, 1 percent of students said Not at all, 10 Percent of students said Somewhat & 3 percent students said Not at all.



Conclusion: - The percentage of teachers use ICT tools such as LCD projector, Multimedia, etc. while teaching for students Graph shows that, 67 percent of students said above 90 percent, 40 percent of students said 70-89 %, 22 percent of students said 50-59 %, 6 percent of students said 30-49 %, 5 Percent of students said Below 29 %.



Conclusion: - The 'Teachers encourage you to participate in extracurricular activities for students Graph shows that, **41** percent of students said Strongly Agree, **63** percent of students said Agree, **12** percent of students said Neutral, **18** percent of students said Strongly disagree, **6** Percent of students said Disagree.

No sug	gestions
Unders	stand the student situation,
Respec	t the student with their answers
Every t	ime teachers are not correct plz listen the student's opinion
	course expectations clear and based on learning outcomes. Encourage all the
studen -	ts equally.
Studen	ts को समझ आये ऊस तरीकेसे study करवाना चाहिये.
Give th	ree observation / suggestions to improve the overall teaching – learning
	ence in your institution. आपके संस्थान में समग्र की जन शिक्षा के अनुभव को बेहतर
बनाने वे	h लिए तीन विचार सुझाव दें
@Use	better graphics and visual media to engage students well
	o reach every student and ask for their doubts
@Mak	e teaching a two way interaction.
No Nee	ed
1 make	e teaching a two way interaction
	etter graphiacs and visual media to engage students well
	reach every studenst and ask for their doubts
अतिथि	देवो भव
1 use b	etter graphics and visual media to engage students well
2 try to	preach every students and ask for their doubts
3 make	e teaching a two way interaction
Excelle	nt, teaching significantly, every time available for students.
1) First	you should clear the concept of these related topic.2) from wherever you shou
necess	ary give the example or application.3) ask the students for their douts and any
	question.4) try to give the better knowledge that engage the student well.
	tion, learning some best work, life skills
	is on the critical component first.
	is on one topic at a time.
	o reach students and solve some their questions.
	echnology
	ure timing .
	e lecture is better than online lecture.
62	ture is not attend then one msg give the students.
Rules f	
1. Uniii tutoria	ne classes wont work properly, so instead of online lectures, provide us proper
	h .
 1 Proc	ess is very continuous and punctual.
	r few students are active so some action should be taken to make everyone acti
	type practice (MCQ and theory) is taken for overall performance.
<u></u>	r type produce (mod and theory) is taken for overall performance.
	e management of lecture.
	t attend the lecture then give one message to students.
	ide notes of any subject
	nt work
	ng issue because the all classes are engaged at one time
T (1111)	ide notes for learning in soft copy

students	ire is not attend because of any problem then one notification give to the
Get mcg	exam only because of such corona critical condition. Due to that we are not
	tudy and due to Internet problem we do not get proper online class so that why
get mcq	
1. Use ke	wwords, especially in the title and abstract. 2. Add caption with keyboards to all
	phys, images, graphs and tables. 3. Add title or subheadings (with keyboards) to
the diffe	rent sections of your article
Good , v	ery good
1.lecture	timing
2. Online	lecture problem
3. Offline	e classes start
It all goo	d
1.Pratick	2.
My instit	ute is already best institute. And their is no need to improve.
1.proper	time 2.teach slowely 3 . availability of PDF file
No need	
1.Teach	with a variety of strategies
2.Help st	udents to maintain focus
3.Improv	e programs
1) digita	Il learning
1:innova	
2: Encou	rage creativeness
3:positiv	e environment
Sorry	
	ers talking to English language on online class.
	y material
Suggesti	
Try to re	ach every student and ask for their doubts
Use effe	ctive technology to teach in online classes
Centric n	nethod, participative learning, problem solving method
Yes	
Educatio	n
Encour	age,
Educatio	n mirror
Exam pra	actice, career guidance day ,difficulty solving day
Excellent	

NIRF

National Institutional Ranking Framework Ministry of Education Government of India Welcome to Data Capturing System: COLLEGE

Submitted Institute Data for NIRF'2022' Institute Name: Adarsh Science, Jairamdas Bhagchand Arts &Birla Commerce College, Dhamangaon Riy. [IR-C-C-43042]

Sanctioned (Approved) Intak	Sanctioned (Approved) Intake									
Academic Year	2020-21	2019-20	2018-19	2017-18	2016-17	2015-16				
UG [3 Years Program(s)]	700	700	700			-				
PG [2 Year Program(s)]	240	240	-	-	-	-				

Total Actual Student Strength (Program(s) Offered by Your Institution)

(All programs of all years)	No. of Male Students	No. of Female Students	Total Students	Within State (Including male & female)	Outside State (Including male & female)	Outside Country (Including male & female)	Economically Backward (Including male & female)	Socially Challenged (SC+ST+OBC Including male & female)	No. of students receiving full tuition fee reimbursement from the State and Central Government	No. of students receiving full tuition fee reimbursement from Institution Funds	No. of students receiving full tuition fee reimbursement from the Private Bodies	No. of students who are not receiving full tuition fee reimbursement
UG [3 Years Program(s)]	397	917	1314	1314	0	0	4	451	455	0	0	0
PG [2 Year Program(s)]	105	281	386	386	0	0	13	225	238	0	0	0

Placement & Higher Studies

Academic Year	No. of first year students intake in the year	No. of first year students admitted in the year	Academic Year	No. of students graduating in minimum stipulated time	No. of students placed	Median salary of placed graduates(Amount in Rs.)	No. of students selected for Highe Studies
2016-17	720	571	2018-19	188	0	0(Zero)	140
2017-18	700	635	2019-20	199	0	0(Zero)	134
2018-19	700	641	2020-21	345	4	132000(One lac thirty two thousand only)	143
PG [2 Years Progran Academic Year	n(s)]: Placement & high No. of first year students intake in the year	ner studies for previou No. of first year students admitted in the year	is 3 years Academic Year	No. of students graduating in minimum stipulated time	No. of students placed	Median salary of placed graduates(Amount in Rs.)	No. of students selected for Highe Studies
	No. of first year students intake in the	No. of first year students admitted in		No. of students graduating in minimum stipulated time		placed graduates(Amount in	selected for Highe
Academic Year	No. of first year students intake in the year	No. of first year students admitted in the year	Academic Year	stipulated time	placed	placed graduates(Amount in Rs.) 61000(Sixty one	selected for Highe Studies

	Academic Year			2020-21			2019-2	0		2018-19	-	
			Utilised Amount			Utilised Amount				Utilised Amount		
			Annual Capital E	penditure on Acader	mic Activities	and Resour	ces (excluding expend	liture on buildings)				
Library			109793 (One lac nine thousand seven hundred ninety three only)			127798 (One lac twenty seven thousand seven hundred ninety eight)			ety 224960 (Two la	224960 (Two lac twenty four thousand nine hundred sixty)		
New Equipment for Laboratories			377954 (Three lac seventy four)	seven thousand nine h	undred fifty	679268 (5	iix lac seventy nine thou	sand two hundred sixty e	ght) 356851 (Three	lac fifty six thousand eig	ht hundred fifty one)	
Other expenditure on creation of Capital Assets (excluding expenditure on Land and Building)			38550 (Thirty eight thousan	d five hundred fifty)		198707 (C	One lac ninety eight thou	sand seven hundred seve	n) 60300 (Sixty the	ousand three hundred)		
Financial Resour	ces: Utilised Amount	for the Operation	onal expenditure for prev	rious 3 years								
	Academic Year			2020-21			2019-2	0		2018-19		
			Utili	sed Amount			Utilised Ar	nount		Utilised Amoun	ıt	
				Ar	nnual Operatio	onal Expend	liture					
Salaries (Teaching a	and Non Teaching staff)		75023230 (Seven crore fifty hundred thirty)	lac twenty three thous	and two	57116514 hundred fe		lac sixteen thousand five		54237490 (Five crore forty two lac thirty seven thousand fe hundred ninety)		
other running expen	demic Infrastructure or co ditures(excluding mainten ent of the building, deprec	ance of hostels	830159 (Eight lac thirty thousand one hundred fifty nine)			1746736 (Seventeen lac forty six thousand seven hundred thirty six)			1381081 (Thirte	1381081 (Thirteen lac eighty one thousand eighty one one		
Seminars/Conference	ces/Workshops		0 (Zero)			0 (Zero)			0 (Zero)	0 (Zero)		
PCS Facilities: Fa	acilities of physically	challenged stu	dents									
1. Do your institution	n buildings have Lifts/Ram	ps?				Yes, more	than 60% of the buildin	gs				
2. Do your institution handicapped studen	n have provision for walkin hts?	g aids, including w	heelchairs and transportation	from one building to an	nother for	No						
3. Do your institution	n buildings have specially	designed toilets for	handicapped students?			Yes, more	than 60% of the buildin	gs				
Faculty Details												
Srno	Name	Age	Designation	Gender	Qualif	lication	Experience (In Months)	Currently working with institution?	Joining Date	Leaving Date	Association ty	
1	Tripattiwar Vinayak Mahadevrao	60	Associate Professor	Male	Ph.D		408	Yes	27-07-1987	-	Regular	
2	Barapatre Kishor Hemraj	46	Assistant Professor	Male	Ph.D		265	Yes	01-07-1999	-	Regular	
3	Pendam Sandip Tukaram	42	Assistant Professor	Male	NET		144	Yes	17-07-2009	-	Regular	
4	Mawale Maya V	49	Assistant Professor	Female	Ph.D		69	Yes	28-10-2015		Regular	
5	Shrungare Dipak Kondiba	51	Associate Professor	Male	Ph.D		297	Yes	01-10-1996	-	Regular	
	Manchare Sachin	35	Assistant Professor	Male	Ph.D		144	Yes	17-07-2009	2	Regular	

	Barulkar Jitendrasingh Gangasingh	36	Assistant Professor	Male	SET	90	Yes	01-02-2014	-	Regular
1	Onkar Suresh Gulabrao	59	Professor	Male	Ph.D	407	Yes	18-08-1987	-	Regular
1	Kuralkar Rushikumar Rupraoji	47	Other	Male	Ph.D	233	Yes	15-02-2002	-	Regular
0	Suryawanshi Jitendra Ghanshyam	40	Assistant Professor	Male	SET	144	Yes	17-07-2009		Regular
1	Nagpure Narendra Kawduji	45	Assistant Professor	Male	Ph.D	71	Yes	26-08-2015	-	Regular
2	Budhlani Ganesh Nichalmal	60	Associate Professor	Male	Ph.D	444	Yes	26-07-1984		Regular
3	Patil Sanjay Datta	51	Assistant Professor	Male	Ph.D	296	Yes	29-08-1996		Regular
4	Bayaskar Sudhir Narayanrao	44	Associate Professor	Male	Ph.D	144	Yes	17-07-2009	-	Regular
5	Patil Shrikant Prakash	35	Assistant Professor	Male	NET	90	Yes	01-02-2014	-	Regular
6	Thool Vijay Shankarrao	57	Associate Professor	Male	M.Sc(Phy)	384	Yes	28-07-1989	-	Regular
7	Chinchamalatpure Ajay Vitthalrao	49	Other	Male	Ph.D	219	Yes	01-04-2003	-	Regular
8	Mendhe Girish Shriramji	39	Assistant Professor	Male	SLET	90	Yes	01-02-2014	7	Regular
9	Rodge Suryakant Anandrao	56	Associate Professor	Male	Ph.D	395	Yes	23-08-1988	-	Regular
0	Naranje Anand Gangadhar	44	Professor	Male	Ph.D	217	Yes	19-06-2003		Regular
1	Rangari Ashwina Nilkanthrao	39	Assistant Professor	Female	Ph.D	144	Yes	17-07-2009	a.	Regular
2	Dahake Rupesh Rameshrao	36	Assistant Professor	Male	Ph.D	71	Yes	26-08-2015	-	Regular
3	Gandole Yogendra Babarao	56	Dean / Principal / Director / Vice Chancellor	Male	Ph.D	395	Yes	23-08-1988	-	Regular
4	Singhavi Nitin Pyarelal	67	Assistant Professor	Male	M. Phil	193	Yes	19-06-2005	-	Regular
5	Band Amol Bhaurao	41	Assistant Professor	Male	SET	90	Yes	01-02-2014		Regular
6	Kopulwar Madhuri Yogendra	56	Other	Female	Ph.D	384	Yes	27-07-1989		Regular
7	Qureshee Syed Obaid	43	Professor	Male	Ph.D	195	Yes	13-04-2005	-	Regular
8	Sadafale Vishnu Anandrao	40	Assistant Professor	Male	Ph.D	90	Yes	01-02-2014	-	Regular
9	Saurabh A Ghogare	31	Assistant Professor	Male	Ph.D	18	Yes	01-02-2020	-	Regular
0	Harshal P Mungse	35	Assistant Professor	Male	Ph.D	18	Yes	01-02-2020	-	Regular
1	Pravin M Keche	36	Assistant Professor	Male	SET	18	Yes	01-02-2020		Regular
2	Furquan A K C Pathan	40	Assistant Professor	Male	Ph.D	18	Yes	01-02-2021		Regular
3	Nilesh A Sonune	36	Assistant Professor	Male	Ph.D	18	Yes	01-02-2020		Regular
4	Swapnil K Shelke	32	Assistant Professor	Male	NET	18	Yes	01-02-2020		Regular
5	Poonam M Gahukar	39	Assistant Professor	Female	Ph.D	18	Yes	01-02-2020		Regular
6	Shilpa G Vidhale	39	Assistant Professor	Female	Ph.D	18	Yes	01-02-2020		Regular
7	Shweta S Sharma	31	Assistant Professor	Female	Ph.D	18	Yes	01-02-2020		Regular
8	Kamble Vilas Adinath	61	Professor	Male	Ph.D	431	No	26-08-1984	31-07-2020	Regular